

Presents:

Story: Balance & Motion

Mimidolls. Com for the serious cloth dollmaker Presents:	
Story: Balance & Motion **Gloria J. "Minn" Winer & Jim Winer Mimidolls.Com	
Male & Female Cloth Dolls 4-Day Cloth Dollmaking Workshop 2-Day Pattern Draping Workshop Classroom on a DVD Visit Mimidolls.Com for Ordering Information	

Mimidolls.Com Story: Balance & Motion Page **1** of **11**

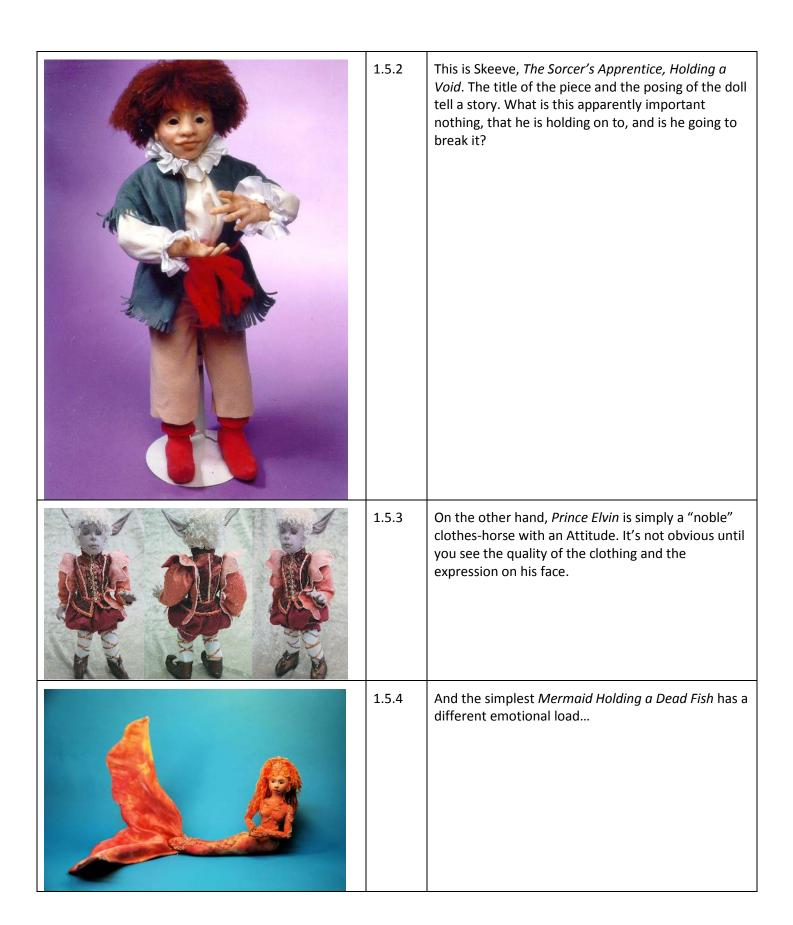


1.5.1 All dolls tell a story.

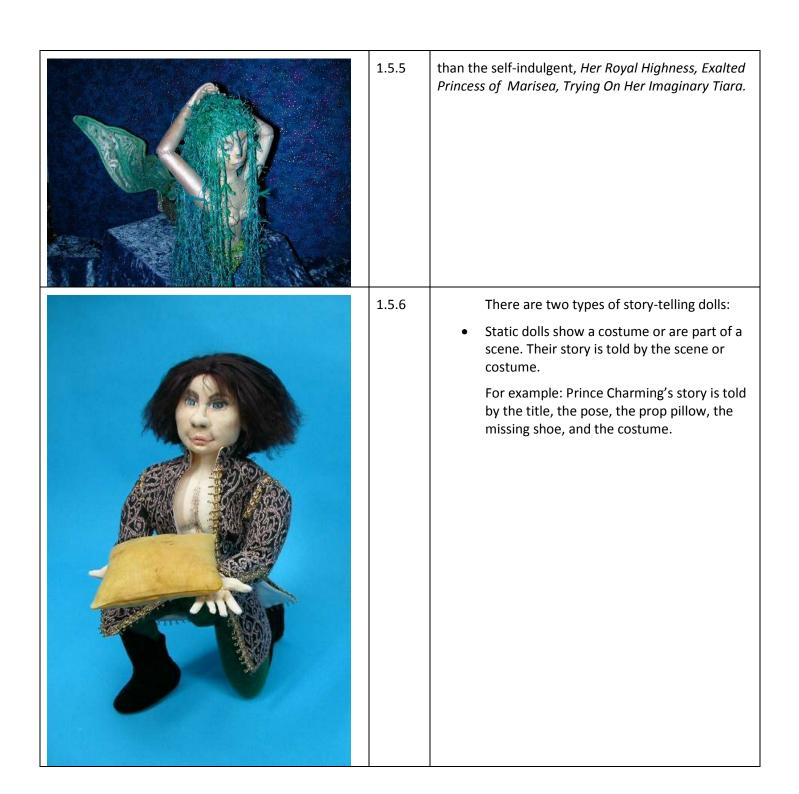
A well storied doll captures a moment in time that implies a past and suggests a future. A story has a beginning, a middle, and an end. A well storied doll tells a story from beginning to middle to end by capturing a middle that has an obvious past and an unavoidable future.

This is Groovin' Granny. Her story is pretty obvious.

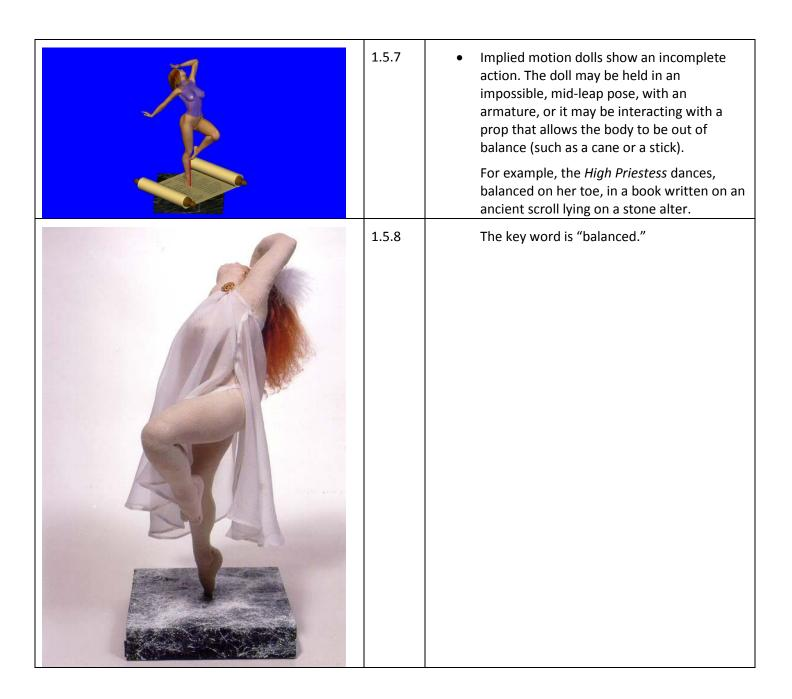
Mimidolls.Com Story: Balance & Motion Page **2** of **11**



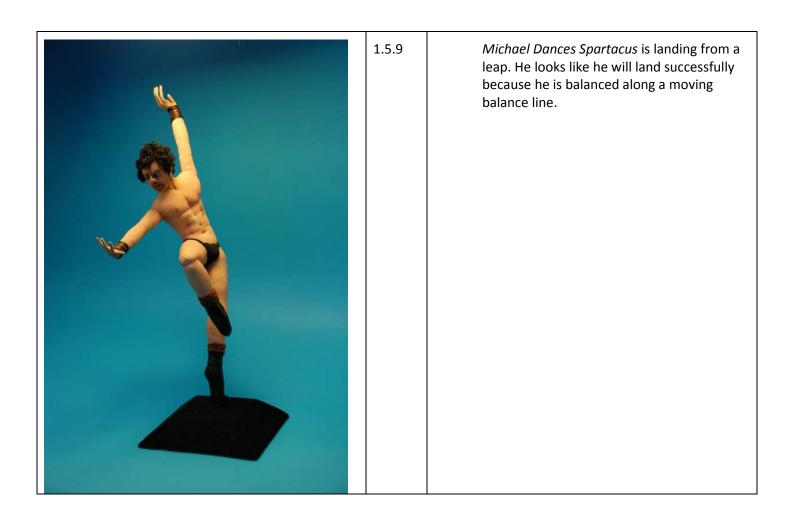
Mimidolls.Com Story: Balance & Motion Page **3** of **11**

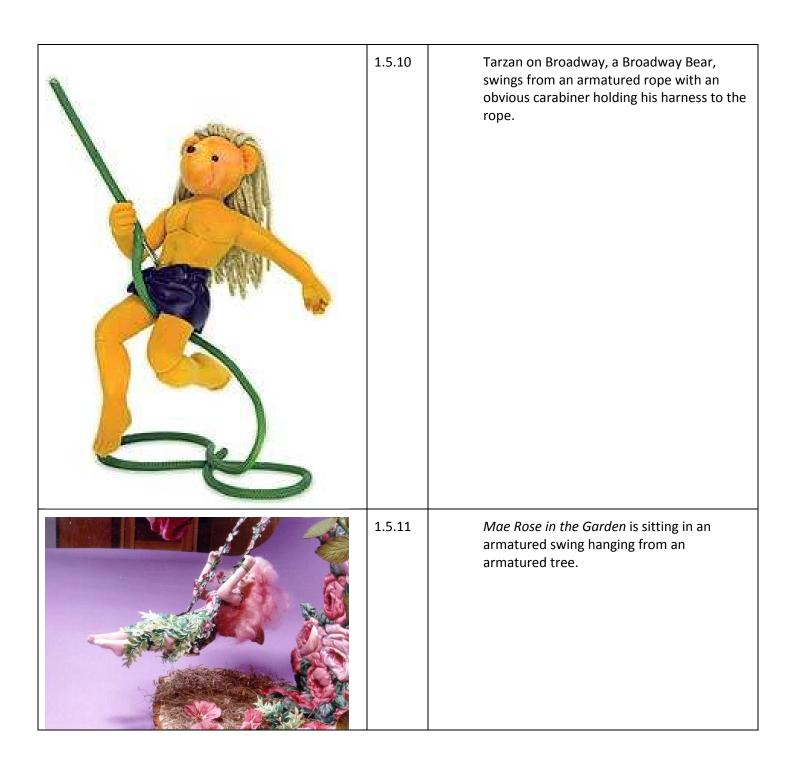


Mimidolls.Com Story: Balance & Motion Page 4 of 11



Mimidolls.Com Story: Balance & Motion Page **5** of **11**





Mimidolls.Com Story: Balance & Motion Page **7** of **11**

In a gamming dansary.	1.5.12	Mimi's Mannequins are just Mannequins. You can use them as dress maker's dummies to learn about pattern draping, or you can add facial expression, costumes, and objects to tell a story.
	1.5.13	To pose a doll, so that it stands up by itself, or to pose an armatured doll that needs to look natural, you have to understand "balance," and "equilibrium."
	1.5.14	The human center of balance is in the middle of the chest, directly behind where the ribs join in the front. It is centered side-to-side and centered front-to-back.

Mimidolls.Com Story: Balance & Motion Page **8** of **11**

1.5.15	A string hanging from the center of balance, with a weight on the end to hold it straight, will always be inside the base of support if the doll is balanced.
1.5.16	Here, I have made the torso semi-transparent so that you can see the line of balance. The base for a doll is always the area defined by its support points.
1.5.17	For someone standing, that's basically the feet and the area between them. If the line of balance is inside the base, the pose is stable. If the line of balance is outside the base, the doll will either be actually falling, or appear to be in motion.
1.5.18	A woman has smaller feet, holds them closer together, and may make them smaller still from front to back by wearing high heels. It isn't easy staying balanced in high heels.

Mimidolls.Com Story: Balance & Motion Page **9** of **11**

1.5.19	The blue polygon is the base. The red dot is the line of balance. The white dots are the stiletto heels and the black area is the sole of the shoes.
1.5.20	Now, let's look at how this works: each of these poses moves the body weight around, yet because the balance line stays within the base, each pose is stable.
1.5.21	It is possible to imply movement with a static pose that is between a previous motion and the following motion.
1.5.22	When the body is balanced around the line of balance, the body seems to move along the line of balance. This is how the High Priestess and Spartacus are posed. When the body is unbalanced around the line of balance, the body seems to be falling. Notice that when the line of balance is moving, it moves along a curve that rises and falls with gravity.

Mimidolls.Com Story: Balance & Motion Page **10** of **11**

In a grown to the	1.5.23	The snapshot you take of expression, proportion, balance, motion, clothing, and scene determines what story your doll tells.
Male & Female Cloth Dolls 4-Day Cloth Dollmaking Workshop 2-Day Pattern Draping Workshop Classroom on a DVD Visit Mimidolls.Com for Ordering Information		
Mimidolls.Com for the serious cloth dollmaker		

Mimidolls.Com Story: Balance & Motion Page **11** of **11**